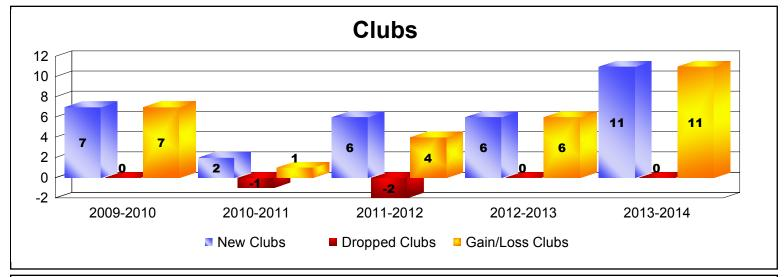
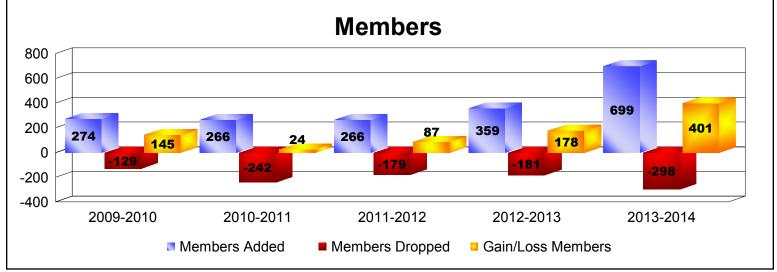
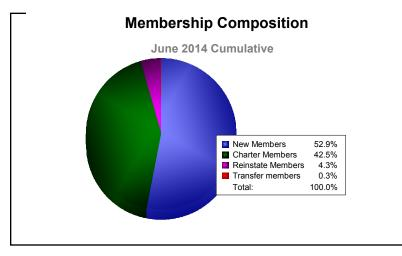
District 404 B2

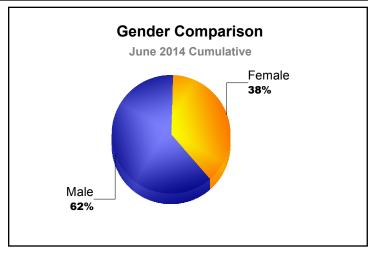
As of June 2014 Cumulative

| Year | New Clubs | Dropped Clubs | Gain/ Loss Clubs | New Members | Charter Members | Reinstate Members | Transfer Members | Total Member Added | Total Members Dropped | Gain/ Loss Members |
|-----------|--------------|------------------|------------------------|----------------|--------------------|----------------------|---------------------|--------------------------|-----------------------------|--------------------------|
| 2009-2010 | 7 | 0 | 7 | 104 | 151 | 19 | 0 | 274 | -129 | 145 |
| 2010-2011 | 2 | -1 | 1 | 125 | 44 | 96 | 1 | 266 | -242 | 24 |
| 2011-2012 | 6 | -2 | 4 | 106 | 125 | 35 | 0 | 266 | -179 | 87 |
| 2012-2013 | 6 | 0 | 6 | 152 | 134 | 70 | 3 | 359 | -181 | 178 |
| 2013-2014 | 11 | 0 | 11 | 370 | 297 | 30 | 2 | 699 | -298 | 401 |
| Average | 6 | -1 | 6 | 171 | 150 | 50 | 1 | 373 | -206 | 167 |









MBR0065 Page 1 of 1 9/2/2014 12:31:46PM